

Airx 80

Sanitizing/Deodorizing Carpet Cleaner



Commercial and Residential Carpet Cleaning

Airx 80 was developed specifically for carpets unlike most products that are designed for hard floors and used on carpeting allowing for ease of re-soiling.

Airx 80 is EPA registered. Reg. No. 1459-74-44089


Airx 80 removes grease and oil without added solvents.

Airx 80 contains Airicide Odor Counteractant

Zing International, Inc. • 6501 Congress Ave. #100 • Boca Raton, FL 33487
P.O. Box 480304 • Delray Beach, FL 33448
P: (800) 233-4485 • Email: mike@zingfloorcare.com

No. 981

Commercial Cleaning





Carpet is located in large room. We will use Airx 80 Sanitizing/Deodorizing Carpet Cleaner.

Step 1: Vacuum carpet.



Step 2: Fill empty labeled Airx 80 quart spray bottle 3/4 with cold water.



Step 3: Add 4 oz. Airx 80 from gallon bottle to empty labeled Airx 80 quart spray bottle.






Bottle filled 3/4 with water and 4 oz.

Airx 80.

Step 4: Pre-spray spots with Airx 80 spray head set to a stream.






Step 5: Add 2 oz. per gallon Airx 80 from gallon container to extractor. We filled a bucket with water, then added Airx 80 and poured contents into tank of extractor.




Step 6: Apply Airx 80 to carpet. Using the extraction method we only made one pass for each row of dirty carpet.







Step 7: Brush carpet with Jet Clean Brush on Wheels to lift the nap which will also aid in drying the carpet.











Optional Step






Pump Up Sprayer

Airx Spray-N-Go

Step 8: Spray Airx Spray-N-Go directly on carpet without diluting utilizing a pump up sprayer.



Once carpet is cleaned you can start applying Airx Spray-N-Go regularly to continue killing bacteria and virus's including Covid-19.